Tuition and Fees Setting Process

Utah Board of Higher Education Training Materials



Tuition

Board policy R510

Tuition Setting Process

- Board shall set tuition and fees at levels necessary to meet budget requirements
- Presidents, in consultation with Board of Trustees and student body leadership may recommend rate adjustments, including:
 - Planned uses
 - Impact on student access, retention, and completion rates
 - Rationale and justification
 - Truth-in-tuition hearings

- Board meets following the legislative session to vote on tuition adjustments
- Tuition changes take effect for subsequent semester for degree granting and July 1 for technical colleges

Historical USHE Tuition and Fee Increases

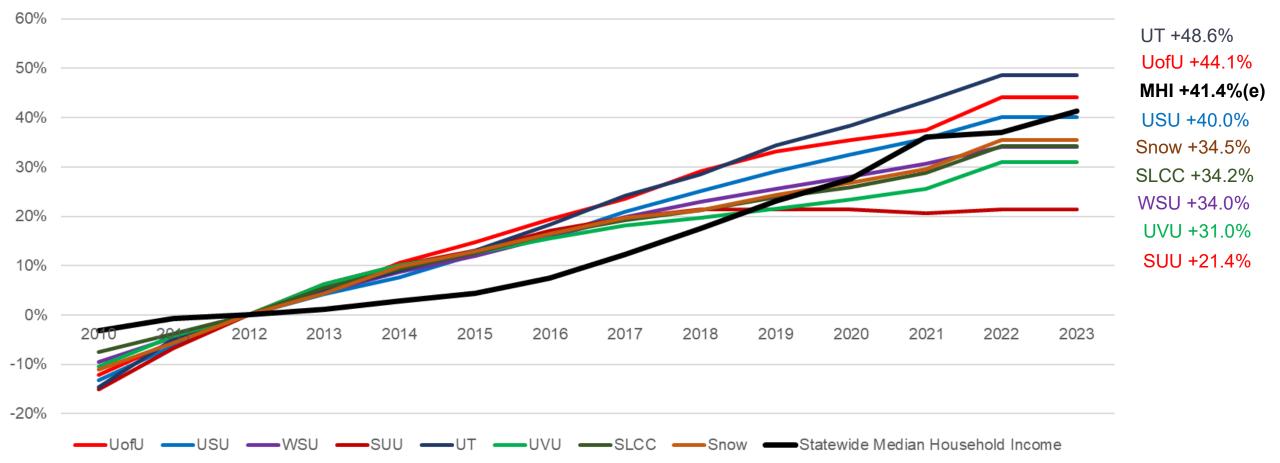
USHE Annual Percent Increase in Tuition and Fees (weighted average)

10.0% 9.7% 10.0% 9.7% 8.6% 8.5% 8.2% .7% 8.0% 6.8% 6.4% 6.3 6.0% 6.0% .3% 4.6% 5.3% 3% 3.9% 3.8% 3.7% 3.6% 3.4% 3.6% 4.0% 0% **2**.6% 2.9% 2.7% 2.0% 0.8% 0.0% 0.0% 2005.06 2007.08 2008-09 2009-10 2015,16 2017.18 1994-95 2004.05 2006.01 2014-15 20181.19 1991,98 1990-99 1999-00 2000-01 2002.03 2012:13 2016-17 2019:20 202223 1995-96 1996,91 2003.04 2011.12 2013-14 2001.02 2010-11 2020-2 2027-22 2023.24

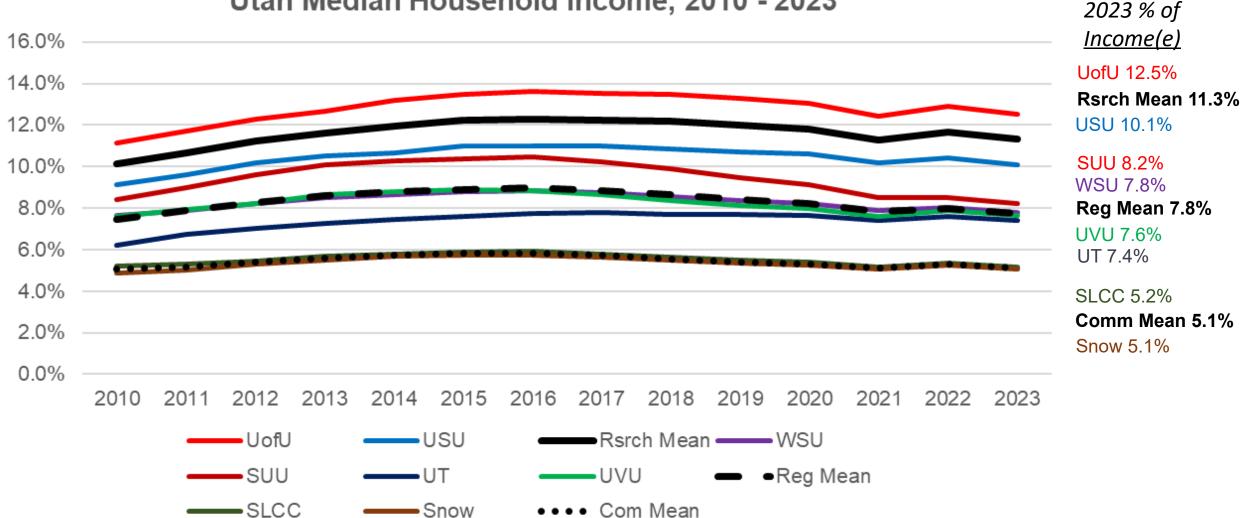
Source: USHE 2023 Databook

12.0%

Cumlative Percent Change in Degree Granting Insitution Tuition & Fees and Utah Median Household Income, 2010-2023



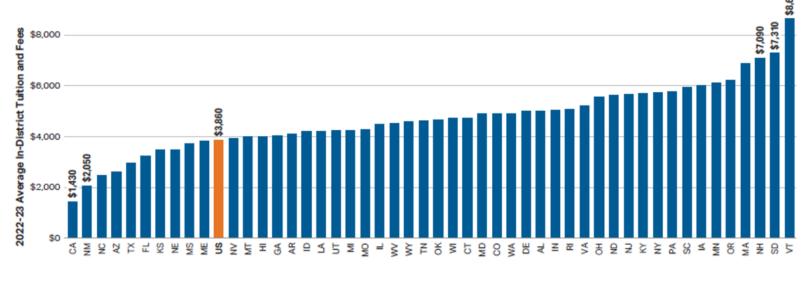
Degree Granting Institution Tuition & Fees as a Percent of Utah Median Household Income, 2010 - 2023

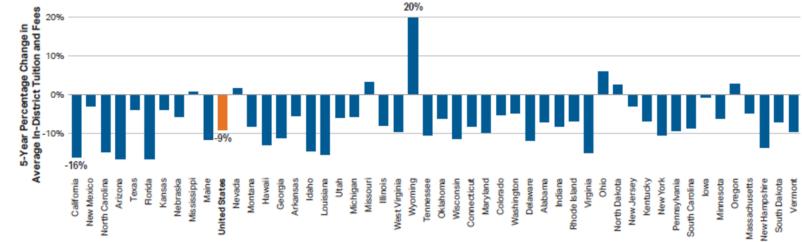


Annual Review of Price Competitive Data

- National Comparisons
- Regional Comparisons
- Institutional Cost Data
- Median Income Statistics
- Student Debt Load
- General and Course Fees
- Affordability Factors
- Board Audit Committee Performs Sample Data Audit

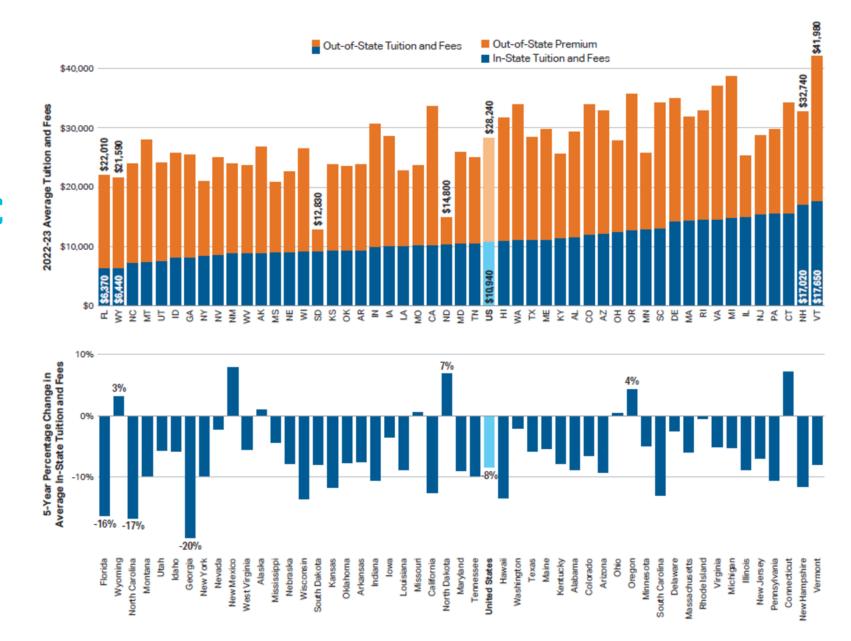
Tuition and Fees by **State: Public Two-Year** (Inflation **Adjusted**)





SOURCE: College Board, Annual Survey of Colleges; NCES, IPEDS Fall Enrollment data.

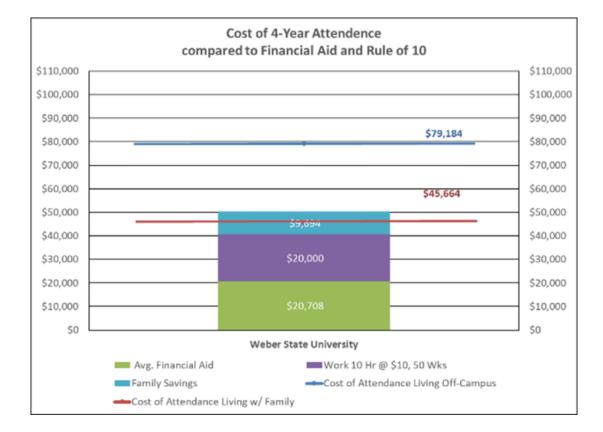
Tuition and Fees by **State: Public Four-Year** (Inflation **Adjusted**)



Weber State University Annual Tuition Review

2023-24 Tuition Setting Process

Annual Tuition Review



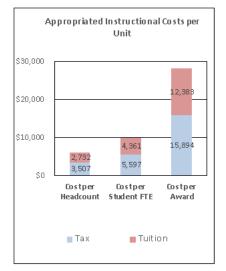
Appropriated Instructional Expenses	2021-22 Actual Expenses	2022-23 Estimated Expenses
Tax Funds	105,218,600	116,749,900
Tuition	81,977,405	85,106,200
Other Funds		
Total Revenues	187,196,005	201,856,100

	2022-23	2023-24	
Tuition and Fees	Current	Requested	
fultion and rees	Tuition &	Tuition &	
	Fees	Fees	
In-State Undergraduate	6,391	6,391	
Out-of-State Undergrad.	17,084	17,084	
In-State Graduate	8,880	8,880	
Out-of-State Graduate	20,643	20,643	

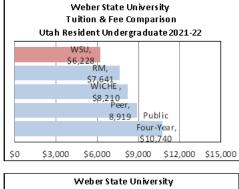
2021-22 Enrollment and Completion

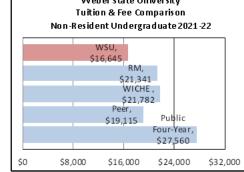
Fall Headcount	Annualized Student FTE	Total Awards
30,001	18,800	6,620

2021-22 Inflation, Income, and Costs					
Consumer Price Index	7.20%				
Higher Education Price Index	5.20%				
Median Income	74,345				
Average Net Cost	10,493				



2021-22 Student Financial Aid	Number	Average	
Any Grant or Scholarship	9,928	\$5,177	
Pell Grants	5,448	\$4,499	
Federal Student Loans	3,688	\$6,094	





Tuition Models

- Resident
- Nonresident
- Undergraduate
- Graduate
- Linear
- Plateau
- Online
- Differential
- Apprenticeship Programs

- Technical College Postsecondary
- Non-credit Programs
- Summer Semester
- Contract Courses
- Continuing Education
- Professional Programs
- Correction Facility Program

TUITION DISCLOSURE AND CONSULTATION

Board policy R511

- Truth-in-Tuition: Institutions hold a Public hearing explaining reasons for the increase, how revenue generated will be used, and opportunity for public comment from students.
- Public Hearing: Board holds a public hearing as part of a regularly scheduled meeting of the Board, explaining reasons for the increase, how revenue generated will be used, and opportunity for public comment from students.
- Disclosure of Tuition and Higher Education Costs: Office of the Commissioner of Higher Education prepares cost disclosures, including the full cost of instruction and amount covered by tuition for institutions to communicate using a variety of methods.

Undergraduate Resident Tuition and Cost Disclosure, FY 2023-24

	Resident	Estimated		
	Tuition and	Average Full	Estimated	Tuition and Fees
	Fees (Full	Cost of	Support from	% of Full Cost of
Institution and Type of Undergraduate Resident	"Sticker	Instruction and	State Tax	Instruction and
Students	Price")	Fees	Funds	Fee Services

ONE SEMESTER, 15 CREDIT HOURS					
\$5,143	\$10,045	\$4,902	51%		
\$5,143	\$10,045	\$4,902	51%		
\$4,152	\$7,866	\$3,713	53%		
\$3,195	\$7,466	\$4,270	43%		
\$3,385	\$6,149	\$2,765	55%		
\$2,090	\$6,531	\$4,441	32%		
\$3,037	\$6,075	\$3,037	50%		
\$3,135	\$7,441	\$4,306	42%		
\$2,128	\$7,498	\$5,370	28%		
	\$5,143 \$5,143 \$4,152 \$3,195 \$3,385 \$2,090 \$3,037 \$3,135	\$5,143 \$10,045 \$5,143 \$10,045 \$4,152 \$7,866 \$3,195 \$7,466 \$3,385 \$6,149 \$2,090 \$6,531 \$3,037 \$6,075 \$3,135 \$7,441	\$5,143 \$10,045 \$4,902 \$5,143 \$10,045 \$4,902 \$4,152 \$7,866 \$3,713 \$3,195 \$7,466 \$4,270 \$3,385 \$6,149 \$2,765 \$2,090 \$6,531 \$4,441 \$3,037 \$6,075 \$3,037 \$3,135 \$7,441 \$4,306		

GENERAL STUDENT FEES

Board policy R516

Process for Establishing, Reviewing, and Setting General Student Fees

- Affordability
 - Justifiable, reasonable, and benefit students broadly
- Authority for Establishing
 - Board responsibility
 - Purposes include student approved facilities, activities, programs, and services
 - Publication
 - Revenue restrictions
 - Annual reviews by advisory board, president, and Board of Trustees

- Process for Creating, Revising, and Repealing
 - Advisory board
 - Institutional policy
 - Student notice and hearings
 - Board of Trustees oversight and review
 - Board of Higher Education approval
 - General student body voting for funding facility construction and operation
- USHE Periodic Audits

Student Fee Proposal (Example)

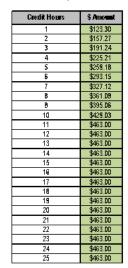
Utah System of Higher Education					
FORM R-2: STUDENT FEE PROPOSAL				Institution:	Welser State University
2#23-24				Prepared by:	Clayton Anderson
				Due Date:	March 3, 2023
				Sukmission Date:	February 24, 2023
A. Current Year 2022-23	_				
		15 Credit			

Fee Hame	Cate pory	15 Credit Hours - two semesters	Total Renembe Generated	Comments
Activity	Student Activity/Support	\$257.D2	\$4,291,840	
Building	Building Band	\$249.12	\$3,949,127	
Athletic	Athletic	\$160. BD	\$2,549,DD5	
Union Building	Building Support	\$75.1D	\$1,190,573	
ID Card/Student Support	Student Activity/Support	\$19.DD	\$312,197	
Medical	Heatth	\$57.72	\$915,DS4	
Recreation	Student Activity/Support	\$85. 5B	\$1,356,499	
Transportation	Transportation	\$15.56	\$246,676	
Tatal Fees		\$919. 9D	\$14,810,971	

B. Proposed Year 2023-24

Fee Name	Gate pory	15 Credit Hours - two semesters	Total Estimated Revenue	Conments
	Student Activity/Support	\$257.D2	\$4,291,840	
	Building Band	\$249.12	\$3,949,127	
Athletic	Athletic	\$160. BD	\$2,549,DD5	
Union Building	Building Support	\$75.1D	\$1,190,573	
	Sudent Activity/Support	\$19.DD	\$312,197	
Medical	Health	\$57.72	\$915,D54	
Recreation	Student Activity/Support	\$85. 5B	\$1,356,499	
Transportation	Transportation	\$15.56	\$246,676	
Tatal Fees		\$919. 9D	\$14,810,971	

C. Per Credit Hour Charges for 2023-24 General Student Fees per Semester







QUESTIONS